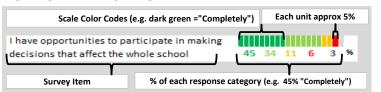
LITTLE VILLAGE

MY VOICE, MY SCHOOL Parent/Guardian Survey 2014 Report

HOW TO READ THIS REPORT



MEASURE SCORES

• Scores are calculated by aggregating the response items in that measure, giving more weight to those reponse items that are harder to agree with.

 Because schools are compared to other schools in the district, performance may be labeled "weak" despite having a majority of positive responses to individual items.



0-19 VERY WEAK


26 35 16 12 12

RESPONSE RATE

My School's Response Rate

- Results not reported for schools with a response rate less than 30%.
- Results not reported for subgroups of less than 10; however, subgroup responses are included in school's aggregate ("All") results.
- Response rate estimated by dividing the school's April 2014 enrollment by total number of children parents report having at the school.

SURVEYED PARENT RACE



0.

SCHOOL RECOMMENDATION

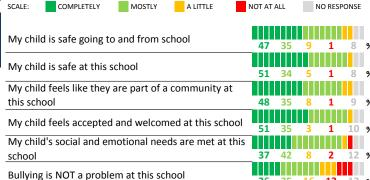
My School's Average Score

8.5

51%

SCHOOL SAFETY

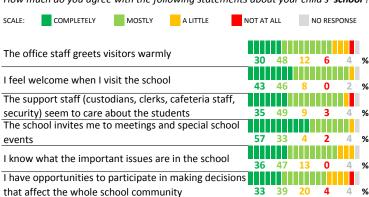
How much do you agree with the following statements about your child's school?



SCHOOL COMMUNITY

My School's Score	26	WEAK

How much do you agree with the following statements about your child's school?





My School's Score	51	NEUTRAL
-------------------	----	---------

How would you rate the quality of the following facilities at your school?

SCALE:	EXCELLENT	SATISFACTORY	POOR	DON'T KN	IOW/DN	IA	NO RE	SPONSI	E
You	ır child's class	room		44	37	2	7	11	%
Cor	nputer lab(s)			38	33	0	15	14	%
Libi	ary			43	33	3	7	13	%
Gyr	n			47	33	1	7	12	%
Foo	d services/nu	tritious meals		32	40	7	8	13	%
Ove	erall cleanline	ss of the school		45	33	3	7	12	%

PARENT-TEACHER PARTNERSHIP

My School's Score	28	WEAK

How much do you agree with the following statements about your child's							
teacher?							
SCALE: COMPLETELY MOSTLY A LITTLE	IOT AT	ALL	N	O RESE	ONSE		
TI							
The teacher(s) respects me	71	26	2	0	1	%	
The teacher(s) does his or her best to help my child							
learn	69	27	2	1	2	%	
The teacher(s) always has my child's best interest in							
mind	61	31	5	0	3	%	
I am comfortable sharing my concerns with this							
teacher(s)	59	31	5	2	4	%	4
My child can learn a lot from this teacher(s)							
wy child can learn a lot from this teacher(s)	66	28	4	0	2	%	
My child will be more successful as an adult because							9
of this teacher(s)	55	35	5	1	4	%	
The teacher(s) let me know what they are working							ı
on in class	53	32	9	3	3	%	(
The teacher(s) contacts me personally to discuss my							_
child (strengths, weaknesses)	43	34	14	7	3	%	
The teacher(s) provides suggestions for how to							_
support my child in school	50	37	9	2	3	%	

ADDITIONAL ITEMS

How much do you agree with the following statements?

SCALE: COMPLETELY MOSTLY A LITTLE	NOT AT ALL NO RESPONSE
I'm happy with my child's summer learning opportunities.	41 41 8 3 8 %
I feel like grading practices in this school are fair	43 42 6 1 8 %
The children at this school respect the school staff	42 41 6 1 9 %

Office of Accountability

November 2014

